

Holy Eucharist Catholic Primary School

1a Oleander Drive, St Albans South. VIC 3021 Phone: 8312 0900 Fax: 9366 8192 www.hestalbanssth.catholic.edu.au



Grade 2 Remote Learning Pack

(ADJUSTED)

Week beginning - Monday 18th October 2021

It is recommended that each day consists of:

- 45-60 minutes of literacy activities (reading and writing)
- 30-45 minutes of numeracy activities
- 30-45 minutes Additional learning areas, play-based learning and physical activity

Contact Emails:

- 2JK Miss Jess Kerlin
- 2JM Miss Julie Murnane
- 2TT Miss Thy Tran

Jessica.Kerlin@hestalbanssth.catholic.edu.au Julie.Murnane@hestalbanssth.catholic.edu.au Thy.Tran@hestalbanssth.catholic.edu.au

Term 4 Week 3

Name: _____



Monday 18th October, 2021 Reading

A Trip to the Supermarket

Ethan and Ayla were going to the supermarket for Mum. They walked down the street and past the park. They made it to the supermarket. Ethan and Ayla found eggs, bread and milk. A woman put the food into a bag for them. They gave the woman some money. Then Ethan and Ayla walked home. Mum looked in the bag and said, "You forgot to get the cheese!" Ethan and Ayla had to walk all the way back to the supermarket.



- 1. Where was the supermarket?
 - O past the lake
 - \bigcirc down the street and past the park
 - up the road
- 2. Who put the food in the bag for Ethan and Ayla?
 - O Mum
 - 🔘 Ethan
 - O A woman
- 3. What did Ethan and Ayla forget at the supermarket?
 - O bread
 - 🔿 milk
 - O cheese



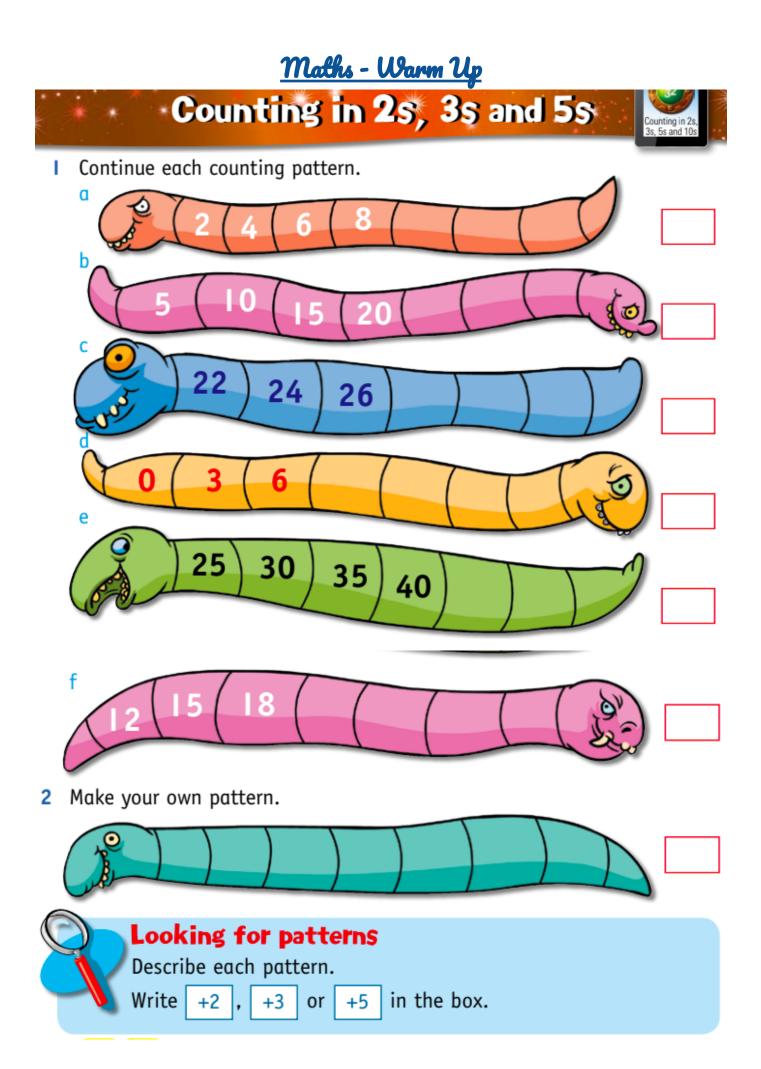
In every letter, there are 5 parts that MUST be included.

Write the 5 parts in order.

	body of the message	date	closing	greeting	signature
1.					
2.					
3.					
4.					
5.					

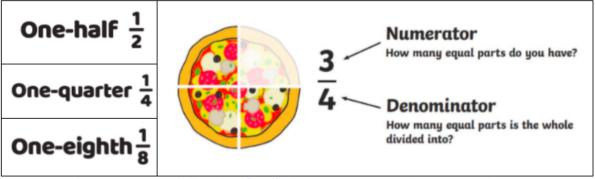
We are going to write a thank you letter to Mr Bonnici. Today we are going to plan it.

How will you greet Mr Bonnici? What are you going to write in the body of the message? Why are you thanking Mr Bonnici? What questions will you ask him? What do you like about your school? How will you close your letter?





This is how we write fractions -



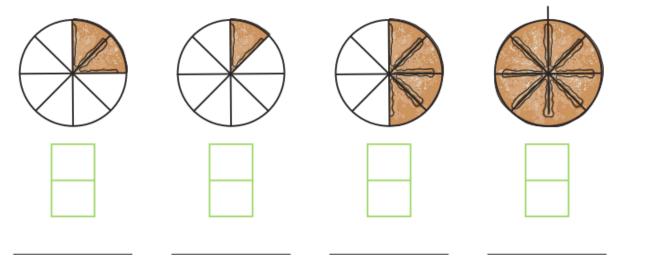
The **top part** of the fraction is how many equal parts we have.

The **bottom part** of the fraction is how many equal parts the whole thing or collection was divided into.

Watch <u>Wombat's Picnic</u>. <u>https://youtu.be/Q56MQzfinD4</u>

Fractions - $1, \frac{1}{2}, \frac{1}{4}, \frac{1}{8}$

1. The damper has been divided. What fractions can you see? Write the numerals in the boxes and the written words on the lines below.



Fractions - $\frac{1}{8}$


 Divide the food from Wombat's picnic into eighths so that each animal can have an equal share.



Cut the lamington into eighths so that there are eight equal pieces.



Cut the two sandwiches in quarters so that there are eight equal pieces.



Cut the four oranges so that they make eight equal pieces.



One very important celebration is a wedding. Weddings are a VERY OLD TRADITION in many cultures around the world.

- 1. Watch this video about wedding celebrations from around the world. <u>https://www.youtube.com/watch?v=6WeD_a0Zil4</u>
- 2. Have you ever been to a wedding?
- 3. <u>Discuss</u> weddings with your older brothers, sisters and your parents what memories do they have of <u>going to</u> and <u>being part of</u> wedding celebrations? What are some of their <u>favourite</u> things about weddings?

Wedding Celebration



What can you <u>see</u> and <u>hear</u> at a wedding?	What can you <u>feel,</u> <u>touch,</u> <u>taste</u> and <u>smell</u> at a wedding?	How do you know it is a celebration?	Who is celebrating? Who is there?

Tuesday 19th October, 2021

Sport Week 3 Physical Education TASK Prep, 1 & 2 Remote Learning

Hello Prep, Grade 1 and 2 students, parents and carers,

Here are the Week 3 activities, students can access the websites using a device. Some activities require sports equipment, use something from around the house that would do the same job as the sports equipment. You need a small space to do most of these activities, if you have outdoor space then use that.

PARENTS:

If you don't have access to a digital device or internet, go for a bike ride, walk, little jog, kick to kick with siblings or adults (if weather permits).

UPLOAD ONE OR TWO PHOTOS ON TO THE FOLDER NAMED (Week 3 PE Task) Students and Parents, please don't hesitate to contact me for any help or support on: heribert.herrera@hestalbanssth.catholic.edu.au

Marm Lin E Minutoo	
Warm-Up 5 Minutes	Equipment: - Water Bottle
I'm learning to warm- up correctly.	- Yoga mat (if you have one)
Learning Intention:	- Space to exercise
I'm learning to warm- up correctly.	Warm Up Video:
i in learning to warm- up conectly.	Link: Work-up with Mr H
Activity or Skill	ACTIVITY
Yoga Sessions	LINK: ROBLOX Fitness Game Bobo P.E.
Learning Intention:	Brain Break
I'm learning to concentrate on my breathing during this workout.	
Warm-Down	Warm down:
Learning Intention:	Link:Hey Duggee & Joe Wicks: The Star Jump
I'm learning to cool down correctly.	Badge The Workout Badges

Stay Safe and take care. Mr. Herrera Physical Education Teacher.

<u>Music</u>

Music Term 4 Week 3

<u>Gr. 1 & 2</u>

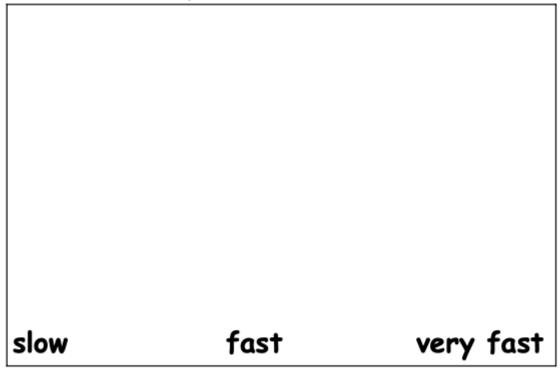
Sing 'Baby Shark'. It gets faster!

https://www.youtube.com/watch?v=S-kJQbq6oaA

Largo	slow
Presto	very fast
Allegro	fast

Write the Italian music words from slow to <u>very</u> fast. I have mixed them up, so look closely!

Draw a picture to match each word.



<u> Art</u>

GRADES 1 and 2 Visual Arts Term 4 Week 3

Learning Intentions:

This week_you are going to create a decorative piece of origami, using round pieces of paper for making a beautiful streamer decoration. You will add another piece to your Celebrations collection. Watch the video to follow the instructions:

<u>https://www.youtube.com/watch?v=XX7NHNxHnOE</u> You will need to make 8 or more circles, the size of a CD or a small saucer (plate) to trace around and cut.

Materials:

White or coloured thin sheets of papers, e.g., printing paper scissors pencil glue, satay stick to help apply glue thinly








Name:_





Digital Technology

Year P-2 Term 4 Week 3: DIGITAL TECHNOLOGY: e-Safety

- 1. Watch the video about Cybersmart Forever Take up the challenge! Be smart about sharing things online. https://vimeo.com/227210174
- 2. Discuss: If you are feeling unsafe or uncomfortable online who can you ask for help?
- 3. Complete the Safety Network Hand by writing the names of 5 people you can trust or who can help you when you feel worried, unsafe or uncomfortable (Support Network) in the fingers.



Wednesday 20th October, 2021

Reading

Hank Needs a Bath

Josh loves his dog, Hank. Hank is a big, white dog. Josh and Hank like to hike in the woods and fish at the pond. Hank went in the pond. He got dirty and smelled bad. Josh said, "Hank, you need a bath!" Hank did not want a bath. Josh had a clever idea. Josh got a big bone and took Hank to the backyard. Josh put the bone in front of the water hose. Hank sat happily and chewed his bone while Josh gave him a bath.



- 1. What kind of dog was Hank?
 - a big, brown dog
 - \bigcirc a small, white dog
 - \bigcirc a big, white dog
- 2. What did Josh and Hank like to do?
 - hike and fish
 - hunt and swim
 - O run and play
- 3. What did Josh use to keep Hank still while he gave him a bath?
 - 🔿 a ball
 - 🔿 a bone
 - O a stick

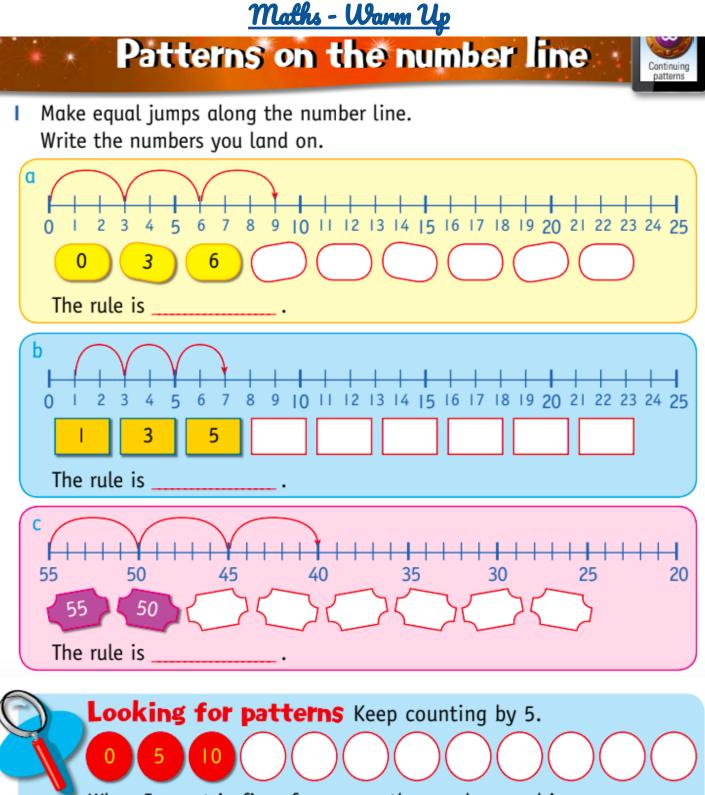


Use your plan from Monday to write a thank you letter to Mr Bonnici. Make sure you include all parts of a letter. The date is done for you.

20th of October, 2021

Use this checklist to see if you have included all 5 parts of a letter. Tick each part you have included.

1. Date	1
2. Greeting	
3. Body of the message	
4. Closing	
5. Signature (Your name)	



When I count in fives from zero, the numbers end in _____ or _____.

Maths





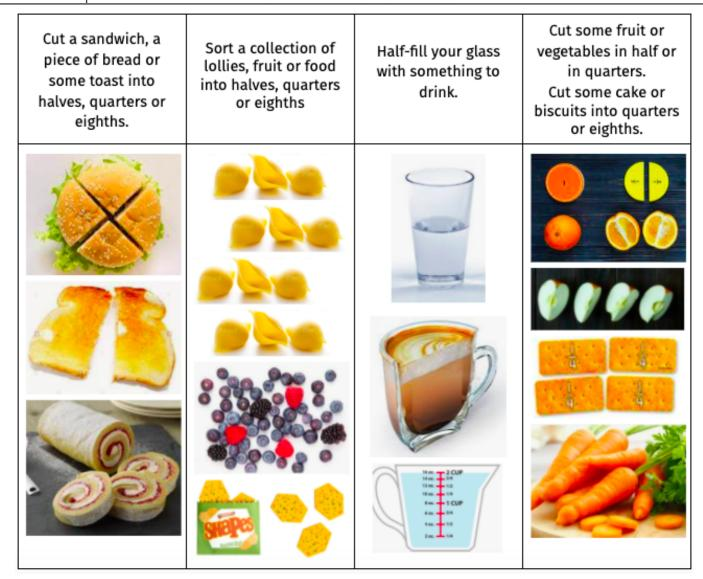
<u>Work safely with knives</u> do this activity with a parent or an older sibling.



At any meal time or snack time today, take a look around the kitchen to see what food you can use to show your understanding of fractions. **Take photos of your fraction work and upload them to Class Dojo.**

WARNING

Here are some examples of things you might do -



<u>Inquiry</u> Birthday Celebrations

Another very important celebration is a Birthday. It is another OLD TRADITION that celebrates the ANNIVERSARY of your BIRTH, but not all cultures celebrate birthdays.

- 1. Think about all the birthday celebrations you have been to some are **quiet** celebrations with not many people at all. Other birthdays are loud, with lots of people, music, games and food.
- <u>Discuss</u> birthdays with your older brothers, sisters and your parents what memories do they have of <u>going to</u> and <u>being part of</u> birthday celebrations? What are some of their <u>favourite</u> things about birthdays?



Birthday Celebration

What can you see at a birthday celebration?	What can you hear, feel, touch, taste and smell at a birthday?	How do you know it is a celebration?	Who is celebrating? Who is there?